
Why and how to switch from KNIME Server to KNIME Business Hub






Linh Hoang Thuy Solution Engineer



Francesco Tuscolano Application Engineer




Hannan Saleem Solution Engineer



Agenda

- Differences between KNIME Server and KNIME Hub
- Live demo of KNIME Business Hub
- KNIME team's support and resources for facilitating the migration process
- Live demo of migration resources
- Q&A





How KNIME Hub scales data science impact

Ease of Onboarding	Ease of Collaboration	Ease of Deployment	Built for Scale
Get started quickly with a community-built library of solutions.	Work between disciplines & expert levels. Share & reuse expertise.	Enables data experts to easily deploy data apps and services to end users.	Cloud-native, no limit to users. Easy to administrate & maintain.

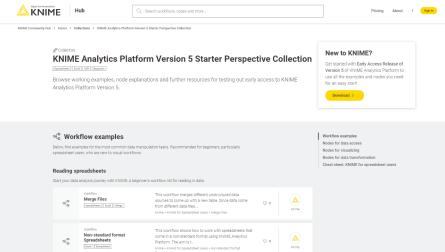
Open-source approach ensures frictionless adoption, low barrier to entry and low TCO



Advantage: Ease of onboarding

Empower new & existing users to get started quickly & upskill

From	То	KNI
Separate ways to access features via: WebPortal, KNIME Server, KAP	Single, intuitive frontend to access all onboarding, collaboration, scheduling, deployment & monitoring features	
No grouping of similar content	Build internal Collections of topic-related solutions help with that "How do I get started" moment	
No Search function	Browse internal repository of solutions and resources	





Advantage: Ease of collaboration

Unlock cross-discipline work. Share & reuse expertise

From	То	MY COMPANY Search workflows, nodes and more KINKE forem Hab. > Product Marketine > Searces > Production		About (HF
Workflow groups for basic collaboration on workflows	Collaborate in Teams	© Public space Production		@@@
		Working area Last edit. Mar 20, 2023 10 30 AM		Image: Copy link Image: Copy link
No knowledge chering at eacle	Share work and resources easily via Spaces	Home	Φ	
No knowledge-sharing at scale		C Deployment	φ -	
		Queue ^{4/6} Production Controller	Ф Ф	
		et ⁶ Production Data App		
	Item Level Versioning for easy debugging, tracking & auditing	$a_{l_{0}}^{l_{0}}$ Production Pulling Trigger	Q	
		$\mathfrak{s}_{l_0}^{\ell_0}$ Production Trigger	Q	
		((Add description)		
	Team-controlled execution through execution contexts			



Advantage: Ease of deployment

Easily & automatically deploy data apps/services to end users

From

Deployment as data apps/services only possible through KAP

Deployment dependent on workflow developer's configurations

Only global execution settings were possible

Versions of KNIME Server & KAP had to match

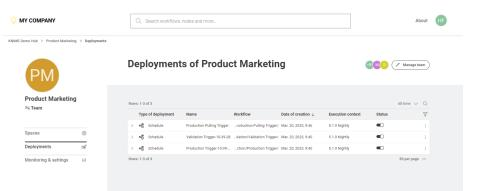
То

Deploy & share deployments intuitively via single frontend

Easy setting of permissions & metadata so end users quickly find data apps/API endpoints

Separate team-controlled execution contexts meet different team requirements

Support of multiple versions of KAP so teams can pick which version they use





Advantage: Built for scale

Cloud-native architecture with no limit to users

From	То	The second secon	About HF
Limited number of users	Unlimited number of teams; deploy solutions to any number of users with a single install	Welcome to the KNIME Demo Hub Solutions for data science: find workflows, nodes and components, and collaborate in spaces. Q Search workflows, nodes and more	
IT centrally controls permissions management	IT sets guardrails, teams manage own users, permissions, deployments	208 4 191 50 220 Workflows Nodes Components Extensions	
Only Server Large enables authentication: LDAP/OIDC	All editions provide for authentication: LDAP/OIDC		
Only single machine install	Highly available, scalable & reliable: no single point failure		



Demo: How KNIME Hub features scale data science impact

COMPANY

About

Welcome to the KNIME Demo Hub

Solutions for data science: find workflows, nodes and components, and collaborate in spaces.

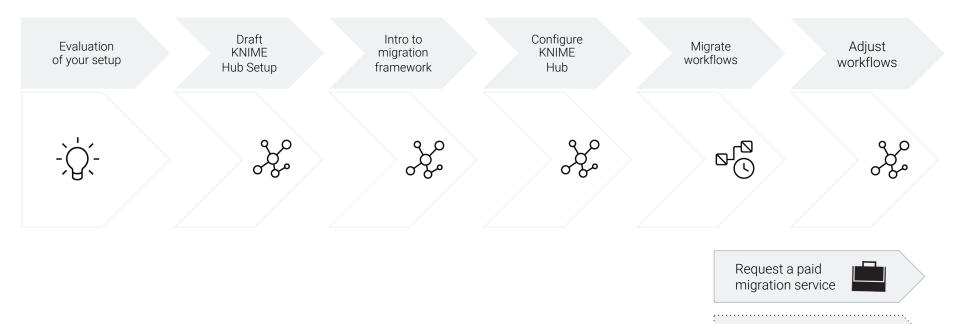
Q Search workflows, nodes and more...





Make the switch through a step-by-step migration process

Be supported from evaluation to installation, to migration, to final adjustments



DIY with migration



resources

Automate Server to Hub migration with data app

The data app provides an easy interface to handle migration

1.	2.	3.	Server to Hub Migration Multiple or Single Space Migration (Selection) Migration type Migration type Migra	
Creates a space to migrate server content to	Copies files and folders from your server to KNIME Hub	Detects snapshots and creates backups	Brown Concernence Detected Schedules: 2 out of 8 wookflows are scheduled	!
4.	5.	6.		Estimate manual effort before or after migration with the Validator data app
Assigns your chosen execution resources	Migrates all scheduling	Provides a migration summary	Server to Hub Migration Create Space Migration Results Below you can see an overview of Hub spaces that will be used to migrate Server content to Image: Appen memory image: Appen	



Demo: How data app migrates Server to Hub


Server to Hub Migration Configure Server and Hub Connection		
Connection to Server	Hub Credentials	Hub Location
Automatic Server configuration	Application password ID	
Connect to Server Connected to Server		https://my-business-hub.com
	Password	
		Connect to Hub
		Could not connect to Hub. Make sure the entered information are correct





Open for Innovation

Live Q&A



KNIME Server to KNIME Hub migration resources

Find all migration resources on KNIME Hub in the Server to Hub Migration space:

÷	<u>1E Server to KNIME Hub Migration</u> 1E Server to KNIME Hub Migration		
	Greater treasures Hub Search workflows, nodes and more	Pricing About : Synm	
	KNIME Community Hub > Knime > Spaces > Server to Hub Migration		KNIME Server to KNIME Hub
	(8) Public space		Migration Guide
	Server to Hub Migration	22	KNIME AG, Zurlich, Switzerland Version 1.0 (bast updated on 2023-03-15)
	Last edit: Mar 3, 2023	🛇 2 🖉 Copy link	N.
	Kone		
	et g KNIME Server to KNIME Hub Migration		
	KNIME Server to KNIME Hub Migration Guide.pdf		
	A workflow and a user guide to help you with the migration of workflows, files, snapshots, and schedules from your KNIME Server to your KNIME Hub instance.		

 Contact your Account Manager at KNIME to find out more about the paid migration service